

# Leveraged Online User Guide Adviser Use Only

# **Overview**

This guide is to help licensed advisers and dealer groups navigate Leveraged Online. Leveraged Online is a secure online service that allows advisers to:

- monitor client loan facilities and investment portfolios;
- send instructions to the Lender to transfer cash to or from nominated bank accounts (if appointed as an Authorised Person on said accounts);
- download forms to maintain client loan facilities.

# Need help?

If you would like a new password or require help with the online service, please contact the Customer Service Team on 1300 307 807.

# Access

To access Leveraged Online, you will need a Facility Access Code (FAC) and password. If you do not have a FAC and/or password, please contact the Customer Service Team on 1300 307 807.

To log on:

- **Step 1** Go to leveraged.com.au select LOGIN in the top right hand corner of the screen.
- **Step 2** Simply enter your Facility Access Code (FAC) and password. If this is your first time logging in, you will be prompted to change your password.

# **Navigation**

This is the site navigation bar. Each of the menu items can be expanded. Clicking on the options opens a new page with details and actions. Home returns you to the home page.

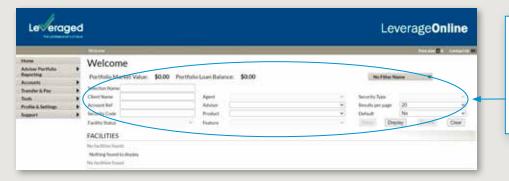
# **Home Page**

From the Home page, you can view your clients and their facility details. You also have the ability to set and maintain filters (default filters) that will enable you to quickly find the facility and/or facilities you are looking for based on common criteria. Details of how to set defaults are outlined below.

#### Please note:

The first time you log in, the filter criteria section as per the below screen will be displayed. You will need to create a filter before you can continue to view your clients.

#### Tips for using the Home Page:



A filter must be created before you can continue – no clients will display until a filter has been applied. To apply a filter, nominate one or more search criteria and select the Display button. This can then be saved by typing a filter title in the Selection Name file and then clicking the Save button.

# **Setting a Default Filter**

		horas Bas Lonal
me hise Perthele porting	Welcome	
counts motor & Peo	Partfolio Market Value \$0.00 Portfolio Lase Balance \$0.00	No Filter Name 🖷
uts	Account Ref Advant	Security Type     Results or user
offe & Settings aport	Security Cole	w Default No
	Facility Halas - Preside	- Date Inter
	FACILITIES	
	No facilities faunt. Notified found to display for the data found	

#### Default Filter

To create a default filter, enter a Selection Name, this is the name you choose to identify your filter, then select Yes from the drop down box in the Default field and then click the Save button. The next time you log in, results will be displayed according to your default filter criteria.

If you choose to create a default filter of all clients, enter the wildcard character % in the Client Name field, click the Display button, set the Default field to Yes from the drop down box then click the Save button.

Home	
Adviser Portfolio Reporting	•
Accounts	•
Transfer & Pay	
Tools	•
Profile & Settings	•
Support	•

# **Other actions**

						marine D	
une delar Perthale sporting counts ender & Per ode ode ode ode	A- A	Welcome           Portfolio Market Value:         \$0.00           Trittolio Market Value:         \$0.00	< < < +	Readine to Recently Type Answitz per page Default Default	(20  No		v Chink
	/	New Instantian Painting from to mignly New Institute Front					

Search the Client Name field for Individual, Joint or Company accounts. The filter supports the use of a wildcard character using % - see the Tips section below for more information.

- > You can use the wildcard character % in the Client Name field as a prefix or a suffix:
  - When used as a prefix, e.g. %ING, the search will return results for all data ending with ING. This will also return results where the data equals ING only.
  - When used as a suffix, e.g. SMI%, the search will return results for all data beginning with SMI. This will also return results where the data equals SMI only.

Searches without a wildcard character % will return exact matches only.

- View more information on clients' accounts by clicking on the Facility number (hyperlink). This includes being able to view more information on Loan Summary, Loan Transactions, Investments, Facility Details and Personal Details.
- > Certain fields will have a supporting tool tip when the mouse hovers over that field.
- > You can search by one or a combination of filter options to view a particular section of your client base, for example:
  - a) To view only the clients presently in Margin Call with the product Margin Loan.
     Facility Status = Margin Call and Product = Margin Loan
  - b) To view all clients who hold Options Positions with the product Margin Loan.
     Security Type = Options Positions and Product = Margin Ioan
- > Some filters cannot be used in the same search, for example:
  - a) Facility Status = PRP and Product = Margin Loan

The PRP facility status is only applicable to Investment Funds Multiplier facilities.

b) Security type = Small Companies and Product = Margin Loan

The small companies security type is not a valid security for the selected product.

- > At least one filter must be selected and displayed on screen for the Save button to be active.
- > Up to five filtered selections can be saved so that lists can be created for different purposes, for example:
  - Selection 1 Account status
  - Selection 2 Products
  - Selection 3 Features
- > You can filter by the following criteria:
  - Name
  - Client Name
  - Account References
  - Security
  - Facility Status
  - Adviser
  - Product
  - Product Feature
  - Security Type

- > You can view the following details for client facilities:
  - Total Market Value
  - Credit Limit
  - Lending Value
  - Total Amount Owing
  - Available Funds
  - Investment Capacity
  - Gearing Ratio
  - Maximum Lending Ratio
  - Status of the Facility

# **Adviser Portfolio Page**

This page allows you to view overall client details for your portfolio of Facilities.

na Bilan Rombia Million Rombia Rombia Rombia Rombia Rombia	Adviser Portfolio R	Jahren .	Crew and Stational Stationals			1000 B (1000 B
andre Lifer and Andreas andre Liferange and andre Liferange and	Firm D.	Dallane.		Burter Berneing Copulty Refer Birth Late Com	W Statistics Commission State	Zir 1020 Final Law Street Final Annual Fin Annual Final Annual Final A

Generate a report of Adviser Portfolio data for today or any of the six calendar months prior to the current system month and export the data file to CSV format. You can also choose to print the report.

#### Tips for using the Adviser Portfolio Page:

> You will be able to select from today's view or a specific month from a rolling six months of historical data, the most recent month being the calendar month preceding the current system month.

#### Reports

By selecting a report from the Please select report drop-down menu, you can generate a report on information relating to your facility.

Types of reports:

Provisional Report - Summary of the loan, available funds, and transactions during the selected period.

Facility Details - shows the details of the facility including name & address, credit limit, and more.

Investment Details - Summary of the stock that has been contributed to the facility, including lending ratios.

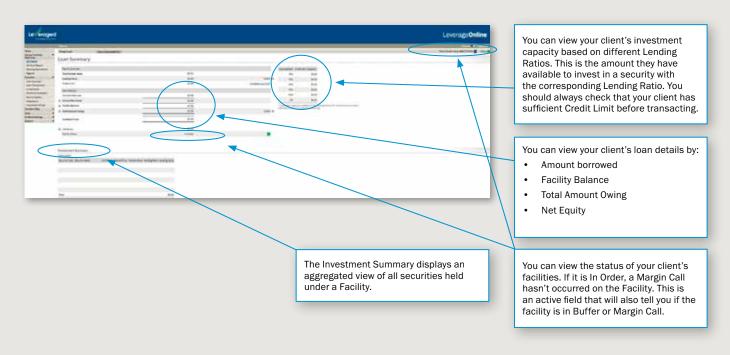
Loan Transactions - Shows recent transactions on the facility.

ASX Contract Notes Report - Previously known as "HIN Movement", this shows recent trades in the facility.

Leverage	d					Levera	age <b>Online</b>
						_	Intel Statement
News Advise Particle Keysteg Addison Addison Particle Report News 1 News 1 News 1 News 1 News 1 News 1 News 1	Reports Portfolk Market Wilan Security All Clean	Portfolie Loar Balanne Agree Advers Beday Sector			2 km	diatan II	* ==)(se)
happent.	* FACKITIES		ienlise BakAhood . Hier Zahod	feature Auto.	Bertilden Deserts ist 2011	Date: Networks	Particle Inter Marine Inter

# Loan Summary Page

You can access this page by clicking on the Facility number beside the Product on the Home page or by selecting a Facility and clicking on Loan Summary from the left hand navigation bar. The Loan Summary page provides detailed information on the selected facility.



#### Tips for using the Loan Summary Page:

- > The Facility Status field is active and can display as:
  - In Order
  - Buffer
  - In Review
  - Margin Call
  - Market Disruption
  - Principal Repayment Plan
  - Gearing Adjustment
  - Credit Limit Exceeded
- > Click on Total Market Value to access more information about the Facility.
- > Click on More Details to go directly to the Investments page.

# **Loan Transactions Page**

This page allows you to view transactions relating to a specific account.



#### **Investments Page**

This page allows you to view investments that are held on the selected account.

Leverage				Leverage <b>Online</b>	
				territ de constitue	
Hann Ablese Partida	Investments	Mandave (MCx1		Tana Marine Yani a Santi 778 M 💽 Hana 📾	View securities held by Security Owner. View securities details by:
Advise Partials • Reporting Additional Partials-Report Provide-Report Reports					Security Code
Proding Applications	Security Code Security Name Units Held	Marked Price: Market Value: Georging Ratio	No.		Security Name
Automatik W	The Second Garden account for an lothing				Units Held
Late Scenary Late Scenarios Annotation Particle Measure					Market Price
Partials Normanit Facility Datab		Mail Mahatikus Matatukus Jandegila			Market Value
Facility Details Robertson	Subsetur	\$245.172.00	\$5.00		Lending Ratio
					Lending Value

#### Tips for using the Investments Page:

- > View unsettled equity trades.
- > View unconfirmed managed funds.
- > The Market Price on this page is delayed by at least 20 minutes for ASX listed securities and prices for managed funds are the last price provided by the issuer. Therefore, the prices displayed may not represent a price at which your clients can buy or sell the investment.
- > Investment Funds Multiplier facilities have a display that differs from Margin Loans.

# **Facility Details Page**

The Facility Details page displays a summary of how your client has nominated to set up their Facilities and will display any optional product features such as Instalment Plus.

Le leaged	Levorage@	nîn
Image: Constraint of the same stream in the sam	2 90 mm 6 4 64 7 97 19 mm 19 mm 19 mm 19 mm 19 mm 19 mm 19 mm 19 mm	Optional product features such as Instalment Plus are displayed here.
Name and a second secon		View the interest rate, the next interest payment due date and how your client has nominated to pay their interest. If applicable, you can view a breakdown of Fixed and Variable loan details here.
		You can view your client's nominated

#### Tips for using the Facility Details Page:

> To update your client's nominated bank accounts, print the form that is linked to the Provide (or change) Nominated Account Details hyperlink, have it completed by the Borrower or Authorised Person, then submit it to the Lender. You can view your client's nominated bank account details here.

# **Transfer & Pay Page**

#### **Payment Request:**

This page allows you to transfer cash into a client's Loan Account from a nominated bank account.

- > You must be appointed as an Authorised Person in order to transfer cash in on your client's behalf.
- > Your client must have Direct Debit details set up in order for this feature to be active.

	LeverageOn
New Contractor	Contract of the local division of the local
Twitte k For	
Constant research and the effect of the second s	
The result and Theorem Provide to many service of the region of the regi	
Distance in the second	
aed	l everage <b>Online</b>
iged	Leverage <b>Online</b>
	1 m
Helpitor	
- Melphlean	1 m
Helpitor	1 m
Payment Request	1 m
Payment Request	1 m
Magnitum Payment Request	1 m
Payment Request	1 m
Mennitore Mennitore Payment Request Mennitore Mennitore Mennitore Mennitore	1 m
Payment Request	1 m
Mennitore Mennitore Payment Request Mennitore Mennitore Mennitore Mennitore	
	There See An
Payment Request	
	There See An
Payment Request	There See An

Select the Facility your client wishes to transfer the funds out of and the amount they would like to transfer. You can also include a reference in the details.

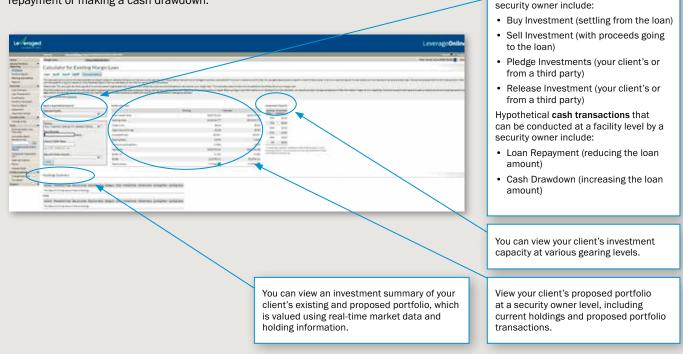
#### **Borrowing Request:**

This page allows you to transfer cash out of a client's Loan Account into a nominated bank account. You must be appointed as an Authroised Person in order to transfer cash out on your client's behalf. Your client must have a nominated bank account set up in order for this feature to be active. The Available Funds figure will be adjusted to include any pending Borrowing Requests.

id .	LeverageOnline	
New York Concession of Concess		
Tauloukhy		
• Securit mode building demand local be or building?		
<ul> <li>Becaute based on the fact that are part from the plant and from the plant an</li></ul>		
The first and the offension is not restrict before optimal part of the first		
2		
	Leverade <b>Online</b>	
raged	LeverageOnline	
	and the second second second	
and the second s	termit a termit	
man and a second s	and the second second second	
man and a second s	termit a termit	
ment and a second	termit a termit	
Borrowing Request	termit a termit	
Country and a country of a	termit a termit	
And	termit a termit	
And		ility your client wiel
And	Select the Fac	
And	Select the Fac	inds out of and the
	Select the Fac	inds out of and the
	Select the Fac transfer the full	ility your client wish inds out of and the e to transfer. You ca rence in the details
	Select the Fac transfer the full	inds out of and the

# Margin Loan Calculator Page

The Margin Loan Calculator allows you to make hypothetical portfolio and cash transactions on an existing Facility. This means you can simulate the effect on a client's Facility of buying or selling an investment, making a repayment or making a cash drawdown.



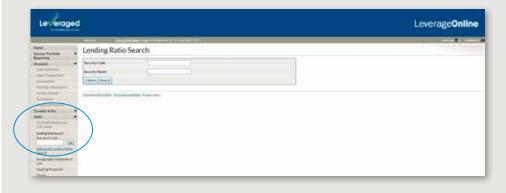
Hypothetical **portfolio transactions** that can be conducted at a facility level by a

#### Tips for using the Margin Loan Calculator:

> Print and save your results so you can present them to your client or file for reference.

#### Lending Ratio Search Page

This page allows you to view the Lending Ratio for Eligible Property.



#### Tips for using the Lending Ratio Search Page:

- > You can search by Security Code or Security Name.
- > You can use the wildcard character % in the above fields.
- > Only one Security Code can be searched at any one time.

# **Tools Menu**

From the Tools menu you can access the Margin Loan Gearing Projector and the Investments Funds Multiplier Calculator. You can also access the latest forms, interest rates and Eligible Property lists. These options will take you directly to the Leveraged website.



# **Change Password**

(

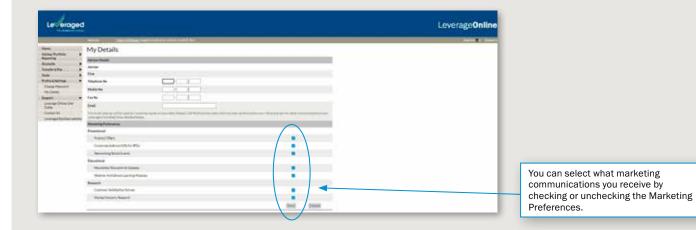
You can change your password at any time by clicking Change Password from the left hand side navigation. The system will ask you for your current password and then ask you to confirm your new password – there are format requirements to passwords for the Online Service and these are noted on the Change your password page.

Adviser Portfolio	
Reporting	
Accounts	•
Transfer & Pay	•
Togis	
Profile & Settings	
Change Password	
My Dotails	
	-
Sepport Leverage Online User Guice	
Contact Us	
Leveraged Equities we	
Leveroged	$\checkmark$
	executed using the form on this page. Your new parameter's music
The Post Prove a reen just	electric and the form (in the page. This new persons) must or "Cynemic Plannord" (the plannord the pix, participant for the season), pages and pages the p
The Proof phones a new per 1. The officient from you 2. Contain at least one 3. Contain at least one	eleveral pang the form on this page. This new personnal must ar Current Resource (the passion of the year, partment for this season), markets sates and resource long. The season of the panel of the panel of the panel of the panel of the resource long.
The Audi shares a new part 1. The officers have part 1. Contain a least one 2. Contain a least one 3. Contain a least one 3. Contain a least one 4. Six of the officers of the Planes - end-officer have part "peaceword?" or "PA 1588	eleveral pang the form on this page. This new personnal must an "Convex Passion" the passion that you parameter for this seasons, markets seasons long. Transmission long.
The Audi shares a new part 1. The officers have part 1. Contain a least one 2. Contain a least one 3. Contain a least one 3. Contain a least one 4. Six of the officers of the Planes - end-officer have part "peaceword?" or "PA 1588	second using the form on the page. You new personnel multi- ur "Cymen Passion" (the passion of the you partitioned for this security, notice) in the second
The Paul choice is now jee 1 Bit different form op 2 Contain a least the 3 Contain a least the 4 Sit is have eight of Plasma sectorized for a 196 1000 Plasma sectorized f	second using the form on the page. You new personnel multi- ur "Cymen Passion" (the passion of the you partitioned for this security, notice) in the second
The field choses a raw point 1 Se officer theory of 2 Constrained from the 2 Constrained from the 2 Constrained from the point 2 Constrained from the p	second using the form in the page. You new parswerd include or "Current Passion" (the passion of the you, parameted for the second), Notice when the top when the top Second Sec
The Mail Jones & Ken Jon 1 & Standard Hannes & Ken Jon 2 & Concern at Near Serve 2 & Concern at Near Serve 2 & Ken Annue Server 4 & Ken Annue Server Participation of the Server Server 1 & Se	second using the form in the page. You new parswerd include or "Current Passion" (the passion of the you, parameted for the second), Notice when the top when the top Second Sec
The final charge a rate (at 1 a different rate (at 2 a constraint) 2 a constraint (at a start on a constraint) 2 a constraint (at a start on 2 a constraint) 2 a constraint (at a start on 2 a constraint) 2 a constraint (at a start on 3 a constraint) 3 a constraint) 3 a constraint (at a start on 3 a constraint) 3 a constraint)	second using the form in the page. You new parswerd include or "Current Passion" (the passion of the you, parameted for the second), Notice when the top when the top Second Sec
The final phones in rank part 1 as officient part of the 2 control of the phone in the phone 2 control of the phone 2 cont	second using the form in the page. You new parswerd include or "Current Passion" (the passion of the you, parameted for the second), Notice when the top when the top Second Sec
The final choice is raise per i is a different per i is a different per i is a different per i is a different per i is a raise sequence the second per the second per	Internet using the form in the page. You rear parented in using "Course Parameter" the setures in the setures in the setures in the setures in the seture i
The final disease is non-jet 1 as officient program 2 control of the second 2 control of the	Annual and the fort in the page. You fees passed in wai a "Cymen Reamon" the page. You fees passed in the second of the page of the page of the page of the second of the second of the page of the page of the page of the second of the second of the page of the page of the second of the page of the second of the page of the page of the second of the page of the second of the page of the page of the page of the second of the page of the second of the page of the page of the page of the page of the second of the page of the p
In read denotes a new part is a different pro- ie of the second pro- ie of the second pro- ie of the second pro- tice of the second pro- tice of the second pro- tice of the second pro- tice of the second pro- denotes a second pro- denotes a second pro- denotes a second pro- tice of the second pro- particle and pro- parti	Internet and the fort in the page. You have passed in the " " " " " " " " " " " " " " " " " " "
In the difference is one part is a difference in is a difference in is a difference in is a difference in the difference in the difference in the difference in the difference in the differenc	The second start is the term in the page. The free parsend in the second start is a parsened for the second start is a parsened start is a parsen

# **My Details Page**

This page allows you to update your personal contact details and select your marketing preferences.

Leveraged		Leverage <b>Online</b>
	No. Marine Contractor	Section 2
New Yorkson, Parken, P	My Details My Details Series	
	Index Transactions	



#### Tips for using the My Details Page:

- > To update details other than telephone numbers and email addresses, you can click on the Update Adviser Details at the top of the page or you can go to Quick Links and obtain the appropriate form from the website.
- > To change your Marketing Preferences select Edit and then check or uncheck the Preferences in the Promotional, Educational and Research categories.

Issued by Leveraged Equities Limited (ABN 26 051 629 282 AFSL 360118) as Lender and as a subsidiary of Bendigo and Adelaide Bank Limited (ABN 11 068 049 178 AFSL 237879). This information is correct as at 8 December 2023 and is for general information purposes only. It is intended for AFS Licence Holders or authorised representatives of AFS Licence Holders only. It is not to be distributed or provided to any other person. (1931482-1930601) (11/23)